


CISA CISA

FAST Panic exit devices

CISA

Mortice version

The range FAST Touch and FAST Push Mortice versions



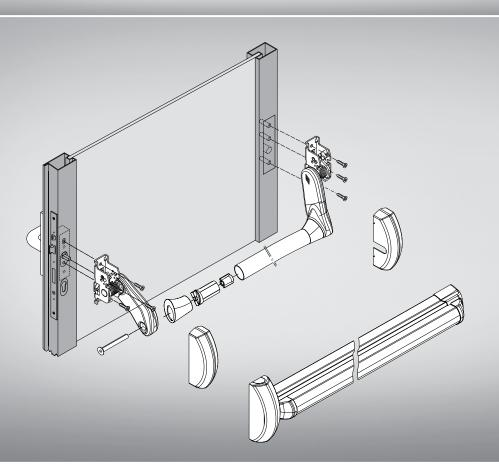
Mortice version panic exit devices.

The latest solution available for emergency exit system management. This system combines a panic exit device with a special panic function mortice type lock, with the panic exit device being the only visible element. The result is a complete, certified system combining maximum anti-burglary security with a stylish, beautifully clean design.



INCREASED PROPERTY SECURITY

FAST panic exit device installation in combination with SikurExit, the multipoint, panic function lock for aluminum doors, and with Exitlock, the panic function lock for armored doors in heavy human traffic buildings ensures the greatest anti-burglary protection allowing at the same time quick exit from the building in case of danger.



FAST Touch

TECHNICAL FEATURES

- Painted aluminum/aluminum alloy cover.
- Painted aluminum bar, adjustable in length down to 300 mm on all models.
- Galvanized steel internal components suitable for fire doors.

STANDARD CONFIGURATION OPERATION

- From the inside: by pressing the bar.
- From the outside: with the key and/or handle.

HAND

0 = non-handed.

STANDARD EQUIPMENT

- Fixing screws.
- Installation and maintenance Instructions.
- · ICIM and CE certificates of compliance.

OPTIONS ON REQUEST

- Internal and external plates.
- · Version with microswitch.
- Fire door version.

Finishes: see page 6.



CERTIFICATIONS AND MARKS

The adopted technical solutions and the materials used guarantee compliance with the strictest regulatory requirements. This has enabled CISA to obtain marks and certificates including:

- CE mark according to the 89/106/EEC DIRECTIVE granted by ICIM.
- Voluntary product certification granted by the independent certifying body ICIM according to the same standard UNI EN 1125.

FAST Push

TECHNICAL FEATURES

- Painted aluminum/aluminum alloy cover.
- Stainless steel or painted steel length-adjustable bar (to be ordered separately).
- Galvanized steel internal components suitable for fire doors.

STANDARD CONFIGURATION OPERATION

- From the inside: by pressing the bar.
- From the outside: with the key and/or handle.

HAND

0 = non-handed.

STANDARD EQUIPMENT

- Fixing screws.
- Installation and maintenance Instructions.
- · ICIM and CE certificates of compliance.

OPTIONS ON REQUEST

- · Internal and external plates.
- · Version with microswitch.
- · Fire door version.

Finishes: see page 6.



CERTIFICATIONS AND MARKS

The adopted technical solutions and the materials used guarantee compliance with the strictest regulatory requirements. This has enabled CISA to obtain marks and certificates including:

- CE mark according to the 89/106/EEC DIRECTIVE granted by ICIM.
- Voluntary product certification granted by the independent certifying body ICIM according to the same standard UNI EN 1125.

Finishes

So much more than technology. The focus on design and color combination makes of CISA panic exit devices highly versatile products - ideally matching any surrounding environment.

PVD finishes in particular manage to successfully combine stylishness and strength.



FAST Touch and FAST Push painted finishes



RAL 1004 Yellow Fin. 42

RAL 6001 Green Fin. 43





RAL 9010 White Fin. 45

RAL 9006 Gray Fin. 97

Anodized finishes for FAST Touch bar









PVD finishes for FAST Touch e FAST Push

Satin-finished Stainless Steel Fin. C2

FAMILY FEELING

The new FAST range design is the result of the application of the principle of homogeneity - ensuring aesthetic continuity among the various types of panic exit device and allowing several different designs to coexist in the same environment.

Applicable European standards

Since 2002, emergency exit systems have been regulated by two specific European standards: EN 1125 for panic exit devices and EN 179 for emergency exit devices. On 16 December 2008 the former standard EN 1125:1997:02 was updated to the NEW EUROPEAN STANDARD on panic exit devices EN 1125:2008. As a result, since 1st January 2010, only the products which have been granted a mark according to the new standard may be marketed.

CISA products have already been successfully submitted to all the required tests and on 2nd January 2009, the required new certificates were obtained for all the versions.

Main EN 1125:2008 standard prescriptions

- 1) A panic exit device must allow opening at any time by anyone (including children, elderly or disabled users, etc.), by applying minimal pressure with the hands, body or anything else on any point of the horizontal bar.
- 2) A panic exit device must be applicable to public passage doors (e.g. in shops, offices, hospitals, schools etc.) and must therefore be suitable for extremely intense use.
- 3) A panic exit device, if applied on a fire door, must be able to guarantee that, after evacuation, the door will close again also in the event of extremely high temperatures.
- 4) A panic exit device must be guaranteed against corrosion.
- 5) In a panic exit device the bar projection must not exceed 150 mm.
- 6) Every panic exit device must carry: the manufacturer's name and trademark, identifying codes, applicable EU standard number (UNI EN 1125), month/year of end user installation by the manufacturer.
- 7) There may be two types of panic exit device: with a class A push-bar and with a class B touch-bar.



FAST Touch and FAST Push panic exit devices



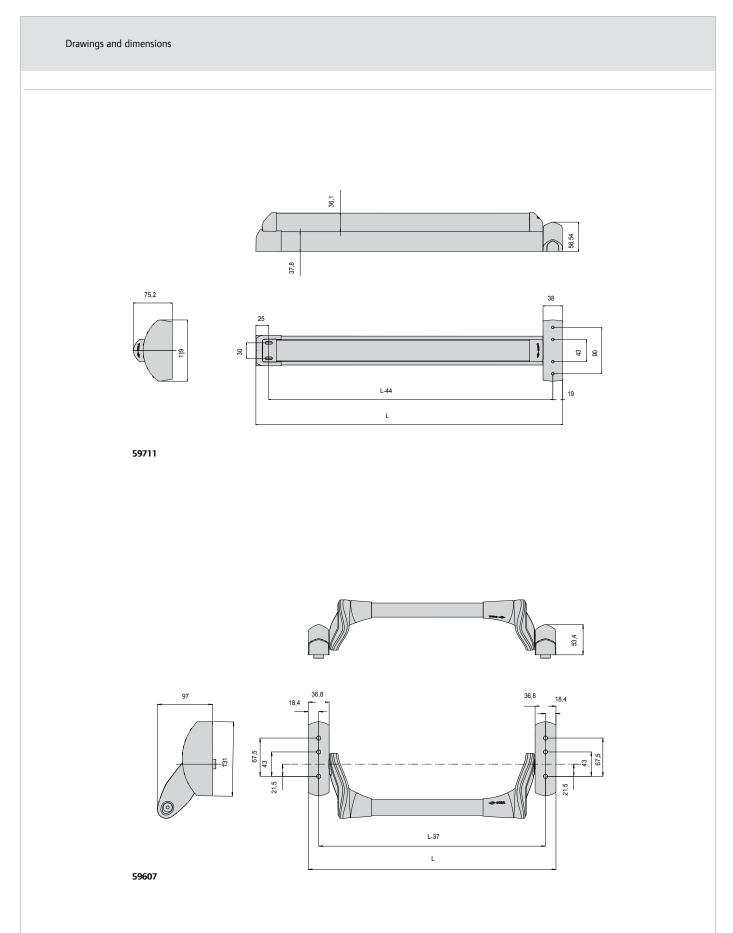
Туре	Description		Junit weight Pieces
L	To install with Mito Pani Sicur Panic, Sikurexit, H Duty Series panic functi locks (for installation wi door panic function lock specify FR in the order).	eavy on th fire <s,< td=""><td>8/9 1200 3,100 1 1 59711 00 0 8/9 840 3,800 1 1 59711 01 0</td></s,<>	8/9 1200 3,100 1 1 59711 00 0 8/9 840 3,800 1 1 59711 01 0
	To install with Exitlock panic function locks (fo installation with fire doc function locks, specify F the order).	r or panic	8/9 1200 3,100 1 1 59711 10 0 8/9 840 3,800 1 1 59711 11 0
STANDARD FINISH: cover: BLACK bar: RED	FINISHES ON REQUEST (only item 59711.00 cover: RED bar: BLACK cover: YELLOW bar: BLACK cover: GREEN bar: BLACK cover: BLACK bar: BLACK cover: WHITE bar: WHITE cover: GRAY bar: GRAY Satin-finished stainless steel PVD cover and bar	(fin. 41) (fin. 42) (fin. 43) (fin. 44) (fin. 45) (fin. 97)	BAR COLOR OPTIONS (only item 59711-00/10):Satin-finished anodized aluminum (fin. 62)Anodized bronze (fin. 64)Brass-plated (fin. 64)Matt black (fin. 00)Red (fin. 41)Yellow (fin. 42)Green (fin. 43)White (fin. 45)Gray (fin. 97)Satin-finished stainless steel aluminum PVD(fin. C2)
	 To install with Mito Pani Panic, Sikurexit, Exitlocl Duty Series panic functi (for installation with fire panic function locks, sp the order). 	k, Heavy on locks e door	2,500 1 1 59607 10 0
STANDARD FINISH: painted BLACK	FINISHES ON REQUEST: painted RED painted YELLOW painted GREEN painted WHITE painted GRAY satin-finished stainless steel aluminum F	(fin. 41) (fin. 42) (fin. 43) (fin. 45) (fin. 97) PVD (fin. C2)	
	Stainless steel oval shaped horizontal bar		L = 900 0,800 1 1 07007 60 0 L = 1200 1,100 1 1 07007 61 0 L = 1500 1,450 1 1 07007 62 0
	- painted GREEN (- painted BLACK (- painted WHITE ((fin. 42) (fin. 43) (fin. 44) (fin. 45) (fin. 97)	L = 900 0,800 1 1 07007 13 0 L = 1200 0,800 1 1 07007 14 0 L = 1500 0,900 1 1 07007 15 0

FAST Touch and FAST Push panic exit device accessories



Туре	Description	Spec.
	 Black painted internal plate Suitable for installation with mortice type panic exit devices Suitable for installation with European cylinder protective roses on aluminum doors 	0,250 6 1 07076 71 0
	 Black painted internal plate Suitable for installation with panic exit devices Suitable for installation with European cylinder protective roses on armored doors 	0,250 6 1 07076 70 0
	 Black painted external plate Suitable for installation with Touch-bar panic exit devices series 59710 	72 0,250 6 1 07076 61 0 85 0,250 6 1 07076 62 0 92 0,250 6 1 07076 63 0
	 Black painted external plate Suitable for installation with Touch-bar panic exit devices series 59710 	0,250 6 1 07076 66 0
FINISHES ON REQUEST:painted RED(fin. 41)painted YELLOW(fin. 42)painted GREEN(fin. 43)	painted WHITE painted GRAY satin-finished stainless steel	(fin. 45) (fin. 97) aluminum PVD (fin. C2)





About Allegion

Allegion (NYSE: ALLE) creates peace of mind by pioneering safety and security. As a \$2 billion provider of security solutions for homes and businesses, Allegion employs more than 7,800 people and sells products in more than 120 countries across the world. Allegion comprises 23 global brands, including strategic brands CISA®, Interflex®,LCN®, Schlage® and Von Duprin®.

For more, visit **allegion.com**

📾 BRICARD 🗉 Briton 🔳 🛷 CISA 🔳 🍫 interflex

© 2014 Allegion

CISA SpA Via Oberdan 42 48018 Faenza (RA) Italy Tel +39 0546 677111 Fax +39 0546 677150 cisa.vendite@allegion.com **cisa.com cisahotels.com**



